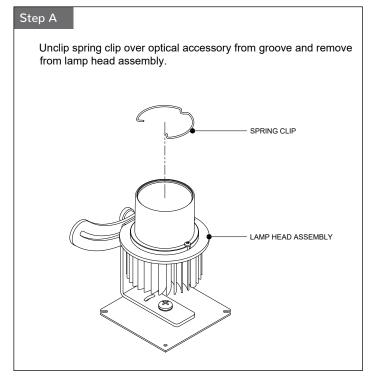
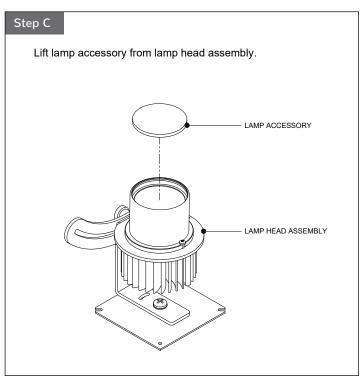
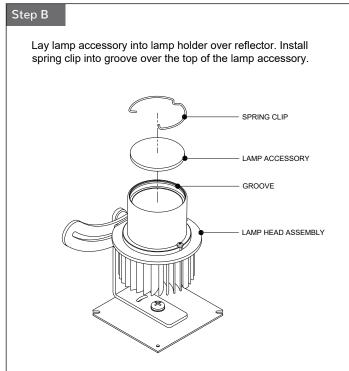
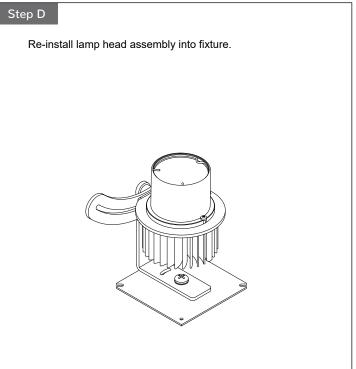
For Core 4" & Core 6" Adjustable Fixtures











Accessory install is recommended prior to final head installation to avoid having to remove and disconnect. However, accessories can be added at any time.

** LED'S SHOULD BE PROTECTED FROM DUST AND DEBRIS DURING INSTALLATION AND MAINTENANCE

Click here to read full Care and Maintenance